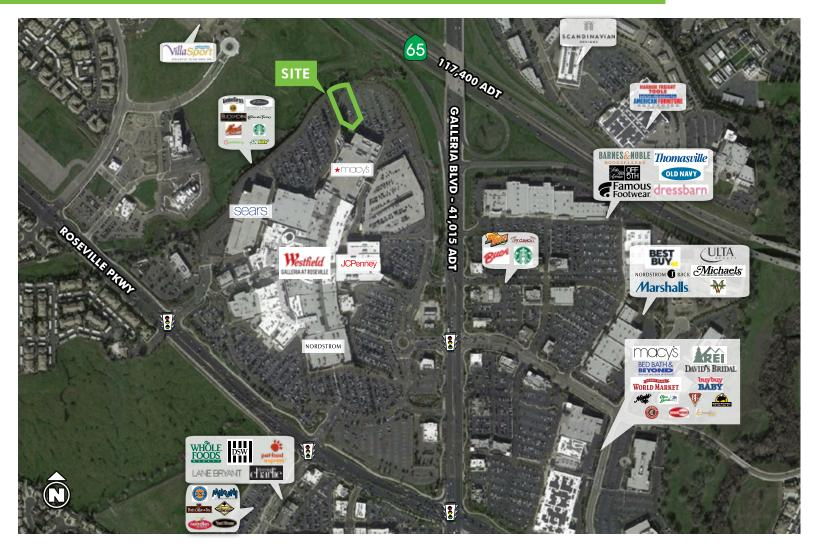
WESTFIELD GALLERIA AT ROSEVILLE | GALLERIA BOULEVARD, ROSEVILLE, CALIFORNIA 95678

UP TO $\pm 20,000$ SQ. FT. BUILDABLE WITH EXCELLENT VISIBILITY TO HIGHWAY 65



CONTACT US

Rick Martinez

RETAIL

+1 916 446 8233 rick.martinez@cbre.com www.cbre.us/rick.martinez Lic. 00991459

Josh Schmidt

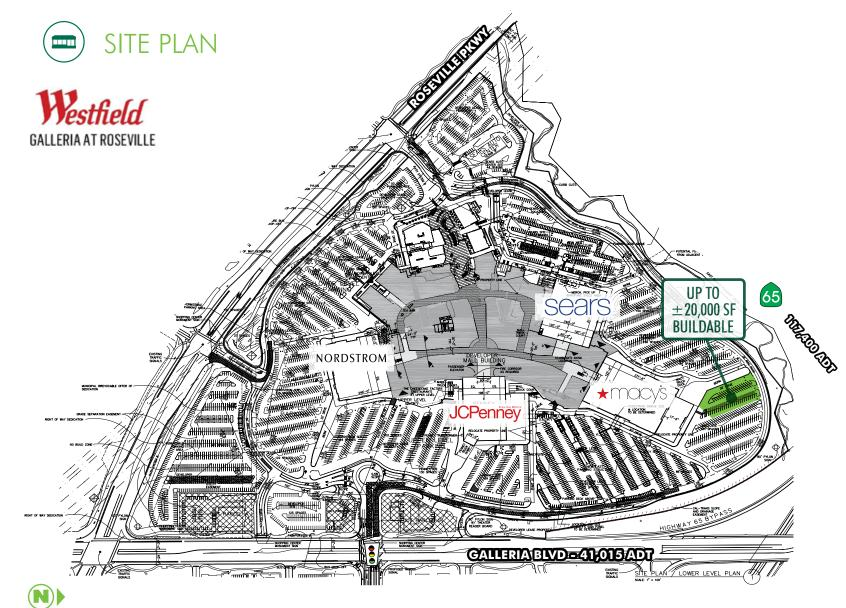
+1 916 446 8776 josh.schmidt@cbre.com www.cbre.us/josh.schmidt Lic. 0132860

CBRE, Inc. 500 Capitol Mall, Suite 2400 Sacramento, CA 95814 T +1 916 446 6800 F +1 916 446 8750





WESTFIELD GALLERIA AT ROSEVILLE | GALLERIA BOULEVARD, ROSEVILLE, CALIFORNIA 95678



CONTACT US

RETAIL

Rick Martinez

+1 916 446 8233 rick.martinez@cbre.com Lic. 00991459

Josh Schmidt

+1 916 446 8776 josh.schmidt@cbre.com Lic. 0132860



WESTFIELD GALLERIA AT ROSEVILLE | GALLERIA BOULEVARD, ROSEVILLE, CALIFORNIA 95678

PROPERTY HIGHLIGHTS

- + Up to $\pm 20,000$ sq. ft. buildable
- + Outparcel to Macy's
- + Excellent visibility to Highway 65 and Galleria Boulevard
- + Exceptional traffic counts
- + Strong day and evening population
- + Affluent Roseville market
- + 12.3 million visitors to the center annually

PROPERTY INFORMATION

Westfield Galleria at Roseville—THE dominant regional enclosed mall is a ±122,700 sq. ft. is anchored by Macy's, Nordstrom, JCPenney, and Sears and over 240 stores including Tiffany & Co., Louis Vuitton, Apple, H&M, Crate and Barrel, Pottery Barn and Restoration Hardware.

The Galleria serves the Greater Sacramento trade area—specifically the South Placer/Roseville market—one of the most attractive and fastest-growing areas of the Greater Sacramento Metropolitan area. The shopping center is located along Highway 65 and offers high visibility on a busy through-way, convenient access from highly trafficked Highway 65 and Interstate 80, and an excellent opportunity to serve this large and affluent trade area.

© 2020 CBRE, Inc. All rights reserved. This information has been obtained from sources believed reliable, but has not been verified for accuracy or completeness. You should conduct a careful, independent investigation of the property and verify all information. Any reliance on this information is solely at your own risk. CBRE and the CBRE logo are service marks of CBRE, Inc. All other marks displayed on this document are the property of their respective owners. Photos herein are the property of their respective owners. Use of these images without the express written consent of the owner is prohibited. 70505208-303678



RETAIL

WESTFIELD GALLERIA AT ROSEVILLE | GALLERIA BOULEVARD, ROSEVILLE, CALIFORNIA 95678

DEMOGRAPHICS (2019 est.)

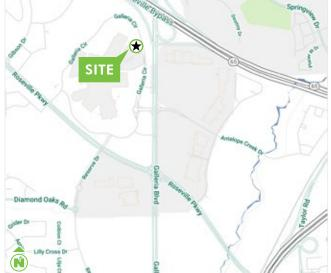
Population	
3-mile radius	106,419
5-mile radius	239,248
Average Household Income	
3-mile radius	\$101,143
5-mile radius	\$109,612
Median Household Income	
3-mile radius	\$77,770
5-mile radius	\$84,469
Daytime Employment (3-mile radius)	
Employees	69,091
Significant Employers (3-mile radius)	
Employers	# Employees
Hewlett-Packard	3,000
Sutter Roseville Medical Center	1,442
KW Commercial	525
Consolidated Communications	521
Adventist Health	500
Golfland Sunsplash	500
Tasq Technology	450
Source: Esri	

Traffic Counts (2019)

Highway 65 (2017)	117,400 ADT
Galleria Boulevard	41,015 ADT
Roseville Parkway	54,895 ADT

Source: City of Roseville; Caltrans

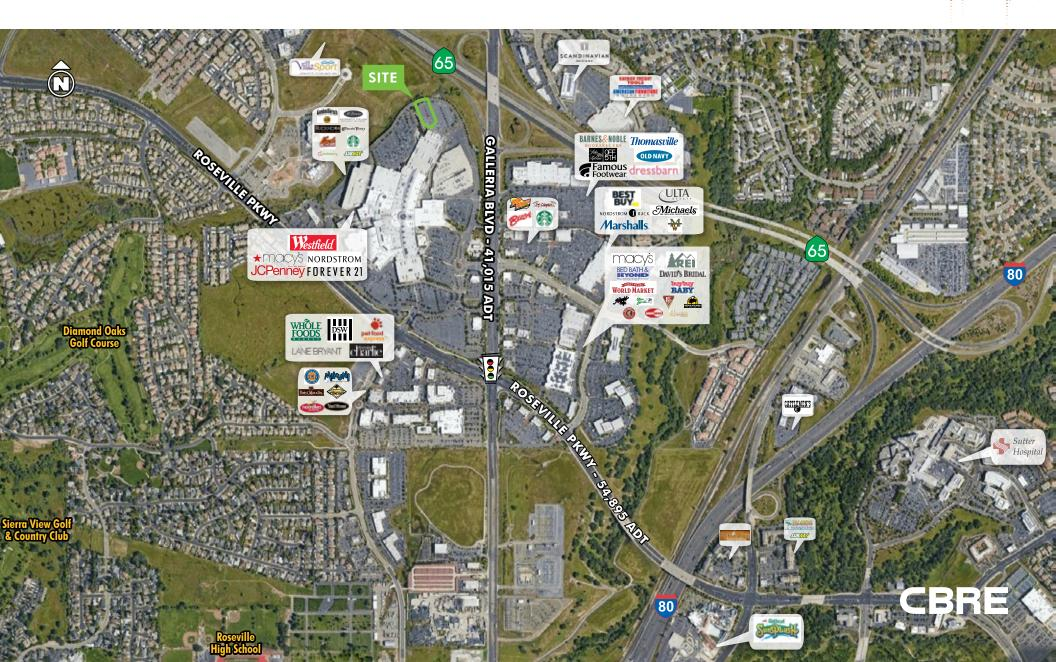




RETAIL

WESTFIELD GALLERIA AT ROSEVILLE | GALLERIA BOULEVARD, ROSEVILLE, CALIFORNIA 95678





WESTFIELD GALLERIA AT ROSEVILLE | GALLERIA BOULEVARD, ROSEVILLE, CALIFORNIA 95678



